Effects of cloudiness on reading

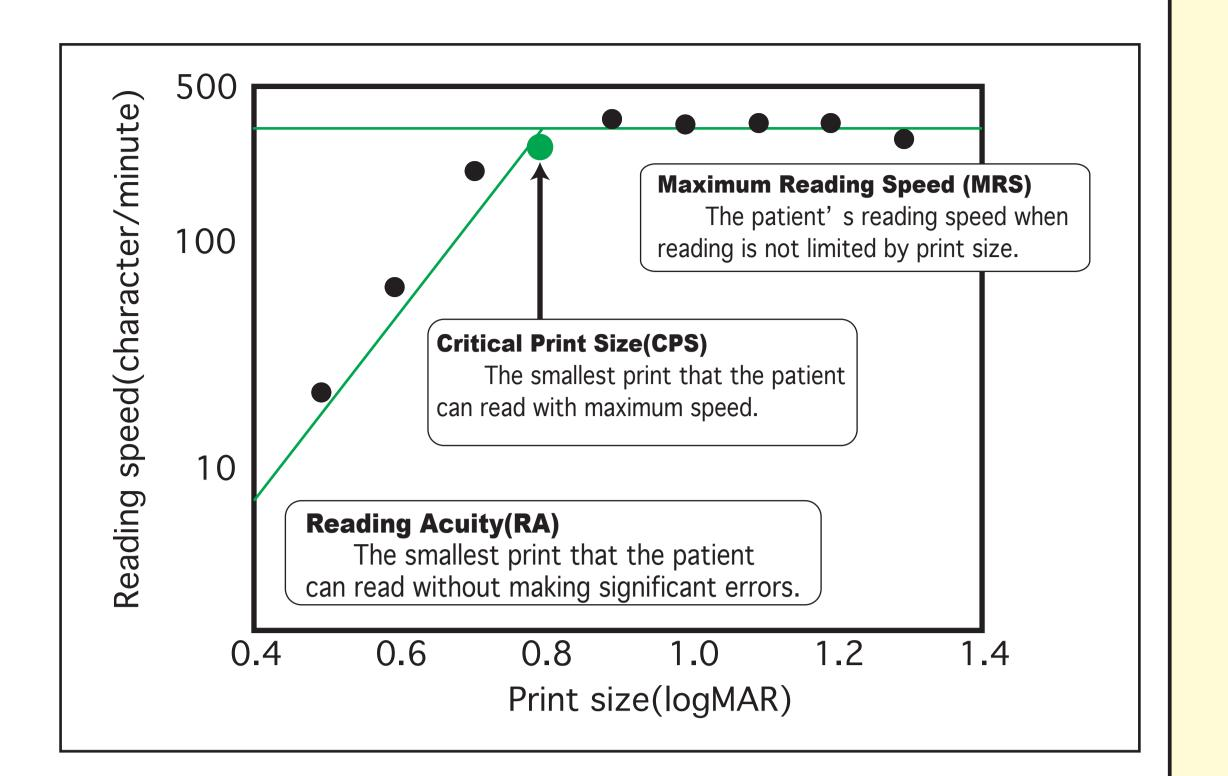
-A comparative experiment on the contrast polarity effect using a cloudy ocular media simulation—

Yasushi Nakano, Tetsuya Arai, Ataru Yoshino, Kensuke Oshima and Tsutomu Kusano

Objectives

Basic Research on Large Print for low vision students.

Legge et al. (1986) showed that reading performance is higher with white letters on a black background (white-on-black; W/B) than black letters on a white background (black-on-white; B/W) in eye disorders with cloudy ocular media. In this research, cloudy ocular media was simulated with a Bangerter filter, and an examination was conducted using MNREAD-J of which aspects that white/black inversion has an effect on (e.g., logMAR acuity, reading acuity, critical print size, maximum reading




Methods

Experiments of a cloudy ocular media simulation Simulated visual acuity was 0.5logMAR

Participants : 20 adults with normal vision (Age 18 - 36, average 24.4) **Cloudy ocular media was simulated by BANGERTER filter (Simulated visual acuity was 0.5logMAR).** Tasks

- 1. Visual acuity was measured with the logMAR near acuity charts (B/W, W/B).
- 2. Reading performance was measured with the MNREAD-J charts (B/W, W/B).



BANGERTER Filter

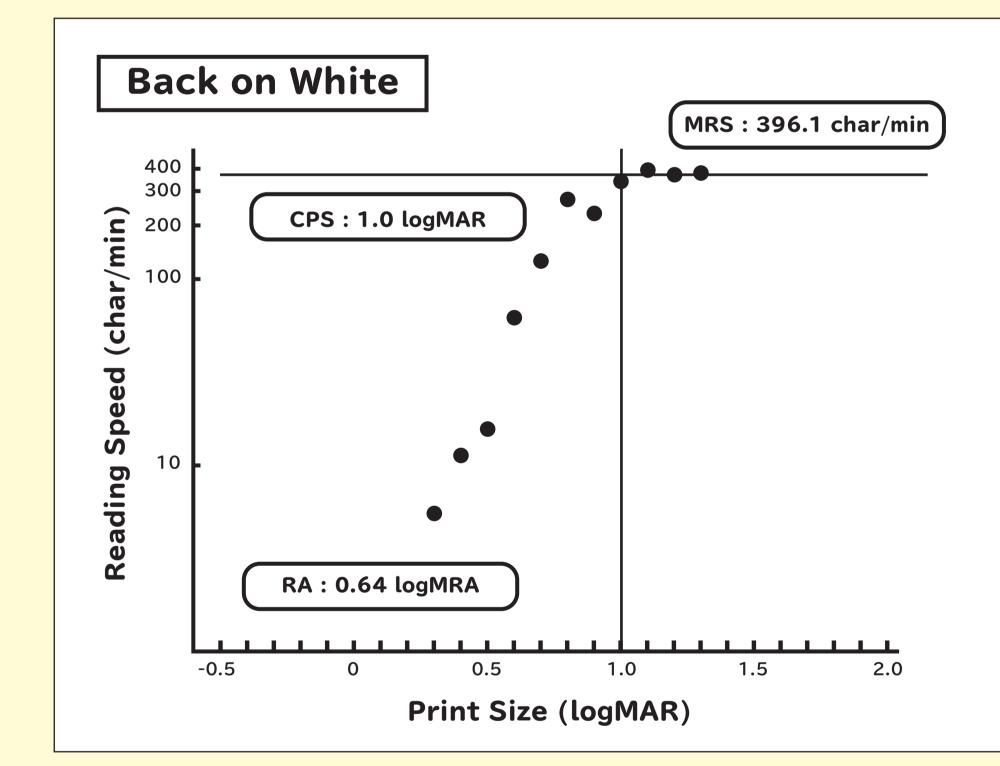
Apparatus

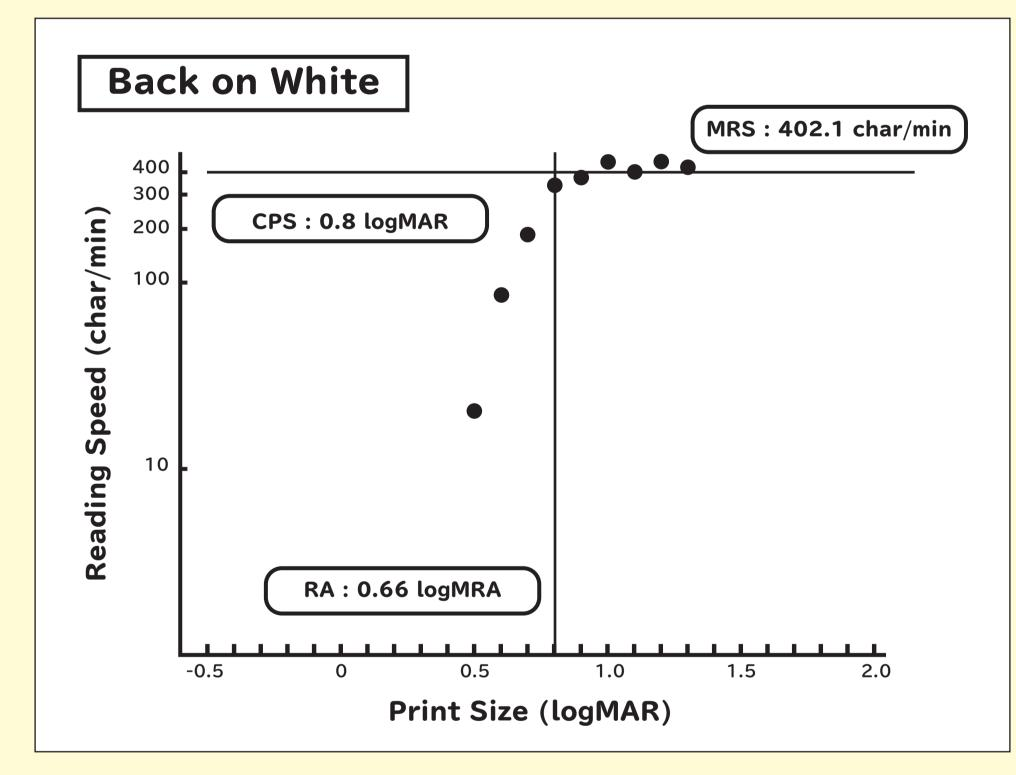
MNREAD-J (B/W, W/B)



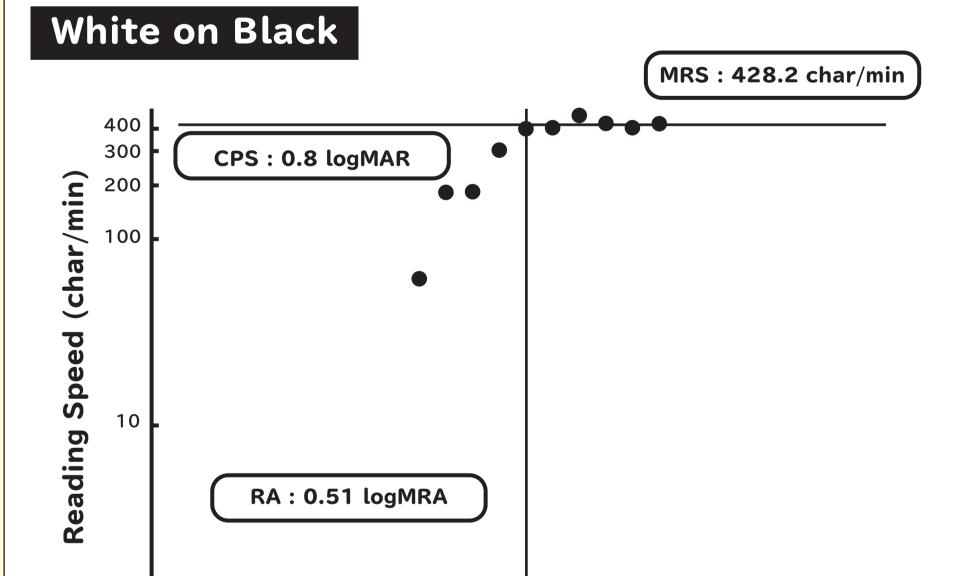
Results

Main Experiment

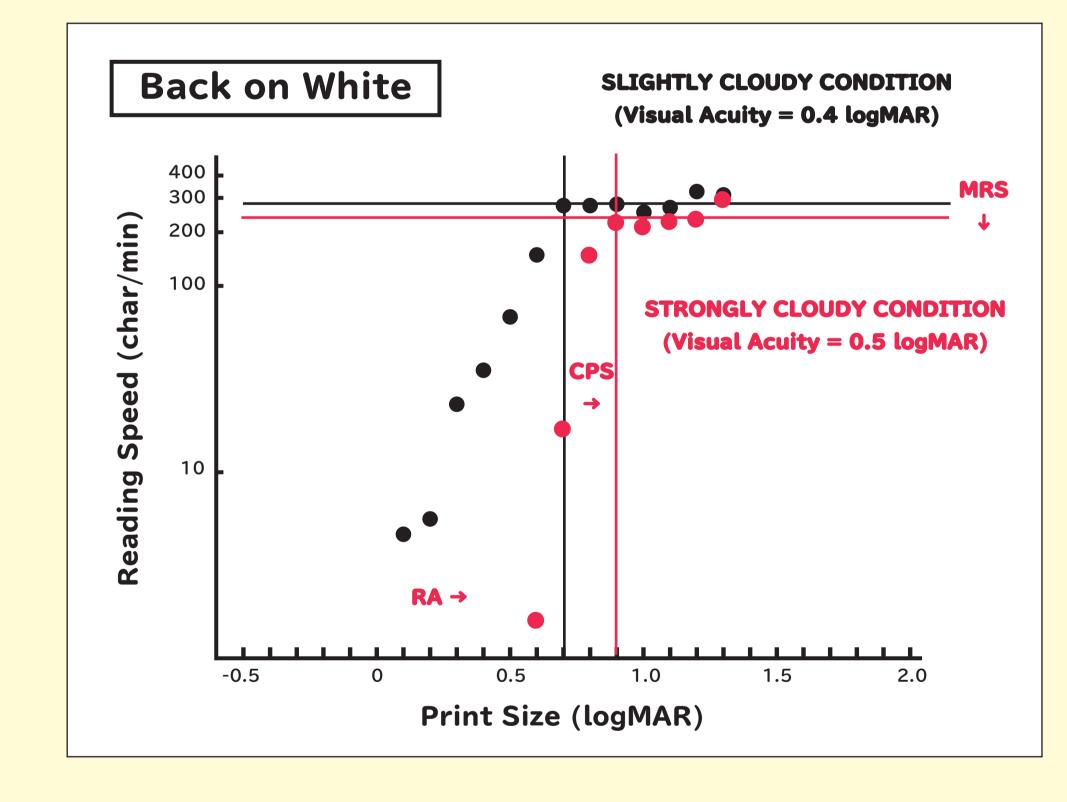


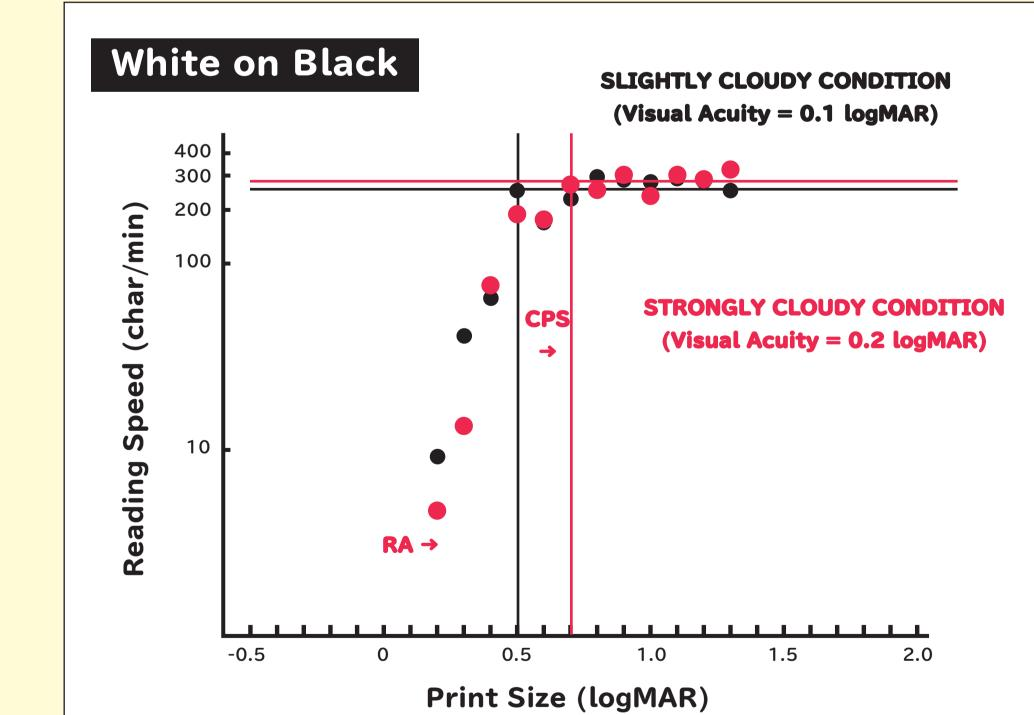


White on Black MRS: 396.5 char/min 400 300 CPS: 0.7 logMAR /min) 100 (ch σ Φ Ð Q •• S σ adin RA : 0.46 logMRA Re

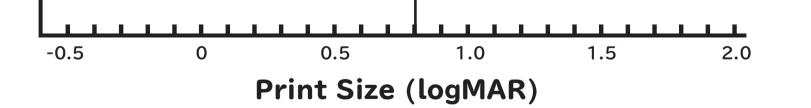


Supplement Experiment









Participant 01

Participant 02

Participant 03

	Visual Acuity	Reading Acuity(RA)	Critical Print Size(CPS)	Maximum Reading Speed(MRS)
Black on White	0.5 logMAR	0.486 logMAR	0.755 logMAR	350.09 char/min
White on Black	0.25 logMAR	0.356 logMAR	0.620 logMAR	356.90 char/min

Difference between B/W and W/B : Acuity > RA > CPS No significant difference : MRS

Conclusions

Results of a t -test showed that for logMAR visual acuity, reading acuity(RA), and critical print size(CPS), the white/black inversion condition exhibited significantly higher performance (p<0.01), but there was no difference in maximum reading speed(MRS). Also, the difference in performance was greatest for logMAR acuity, followed by reading acuity and critical print size.